Slim Steel Slatted Bench Seat

88604 - Slim Steel Slatted Bench Seat

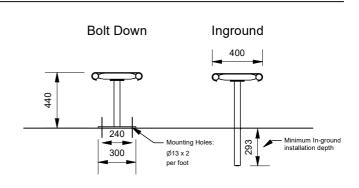








The Slim Steel Slatted Bench Seat is perfect for placement along walls or paths. An extreme heavy duty bench solution for the most demanding conditions. The bench can be optioned for bolt-down or inground applications, and is available in a variety of heavy grade materials and finishes.



Frame Options

☐ Galvanised Mild Steel

☐ 304 Stainless Steel - Brush Finish

☐ 304 Stainless Steel - Bead Blasted Finish ☐ 316 Stainless Steel - Brush Finish

☐ 316 Stainless Steel - Bead Blasted Finish

Mounting Options

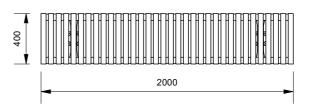
☐ Bolt Down

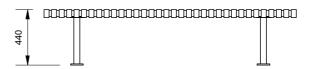
☐ Inground

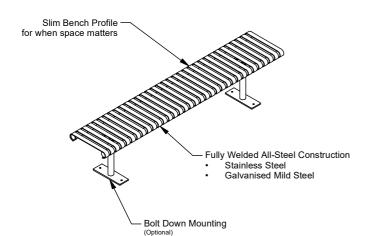
☐ Ground Tubes

Other Options

☐ Powdercoat Frames (See Colour Guide)







More information: Go to the website for spec inspiration. 88604 - Slim Steel Slatted Bench Seat https://draffin.com.au/product/slim-steel-slatted-bench-seat/

Colour Guide https://draffin.com.au/colour-guide/

Stainless Steel Guide https://draffin.com.au/stainless-steel-guide/

https://draffin.com.au/dda

Phone: (03) 9720 1033 or 1300 372 334 www.draffin.com.au Email: info@draffin.com.au